

Board Binder Open Session

November 1, 2021

Agenda



MIDLAND DEVELOPMENT CORPORATION AS AUTHORIZED BY CHAPTER 504 OF THE TEXAS LOCAL GOVERNMENT CODE

NOTICE OF SPECIAL MEETING

In accordance with Chapter 551, Texas Government Code, as amended, notice is hereby given to the public that the Board of Directors of the Midland Development Corporation will meet in special session, open to the public, in the Midland Chamber of Commerce board room, 303 West Wall Street, Suite 200, Midland, Texas, at 10:00 a.m. on November 1, 2021. A quorum of the Board of Directors of the Midland Development Corporation intends to be physically present at the aforementioned location.

Videoconference Information

Join Zoom Webinar

https://us02web.zoom.us/j/84103519194?pwd=V2xOVGJSdkV5TDdYOCsrT21vQzZEZz09

Passcode: 506680

Or join by phone:

Dial (for higher quality, dial a number based on your current location):

US: +1 346 248 7799 or +1 253 215 8782 or +1 669 900 9128 or +1 301 715 8592 or +1 312 626 6799

or +1 646 558 8656

Webinar ID: 841 0351 9194

Passcode: 506680

International numbers available: https://us02web.zoom.us/u/kepK0RIUqs

At such meeting, the Board of Directors may discuss, consider, and take action on any of the following items:

- 1. Call meeting to order.
- 2. Motion approving the minutes of the October 13, 2021, meeting of the Midland Development Corporation.
- 3. Presentation from Midland College on the College's Dual Credit and Career and Technical Education programs.
- 4. Presentation from InterFlight Global on procuring new tenants for the Spaceport Business Park, and the 2021 High Speed Aerospace Transportation Workshop.
- 5. Presentation on the October 2021 monthly expenses and economic development activity report from the Midland Development Corporation Executive Director.



Posted this 27 th day of October 2021.	
	Amy M. Turner

October 13th Minutes

MIDLAND DEVELOPMENT CORPORATION

MINUTES

October 13, 2021

The Board of Directors of the Midland Development Corporation convened in regular session at the Midland Chamber of Commerce conference room, 303 W. Wall Street, Suite 200, Midland, Texas, at 9:00 a.m. on October 13, 2021.

Board Members present: Chairman Wesley Bownds, Director Brad Bullock,

Director Stephen Lowery, Director Berry Simpson, Director Lourcey Sams, and Director Chase Gardaphe

Board Members absent: Director Jill Pennington

Staff Members present: Assistant City Manager Tina Jauz, Assistant City

Attorney Nicholas Toulet-Crump and Deputy City

Secretary Vanessa White

Council Member(s) present: Mayor Patrick Payton and Council member Lori Blong

MDC Staff Members present: Executive Director Sara Harris, Marketing and

Administrative Coordinator Kendall Gray

1. Call meeting to order.

Chairman Bownds called the meeting to order at 9:03 am

2. Motion approving the minutes of the September 13, 2021, meeting of the Midland Development Corporation.

Director Lowery moved to approve the minutes of the September 13, 2021 meeting of the Midland Development Corporation; seconded by Director Sams. The motion carried by the following vote: AYE: Bownds, Simpson, Bullock and Gardaphe. NAY: None. ABSTAIN: None. ABSENT: Pennington.

3. Resolution authorizing the execution of a purchase and sale agreement between the Midland Development Corporation and 42, LLC for the sale of an approximate 58.207acre tract of land out of Section 11, Block 40, Township 2 South, T&P RR Co. Survey, Midland County, Texas; and authorizing the Chairman to execute any and all legal documents and instruments necessary and appropriate for the closing of the sale of said real property.

Director Lowery moved to approve Resolution ED-393 authorizing the execution of a purchase and sale agreement between the Midland Development Corporation and 42, LLC; seconded by Director Bullock. The motion carried by the following vote: AYE: Bownds, Simpson, Sams and Gardaphe. NAY: None. ABSTAIN: None. ABSENT: Pennington.

4.	Presentation on the September 2021 monthly expenses and economic development activity report from the Midland Development Corporation Executive Director.
	Ms. Harris reported that there were no notable disbursements in September. With sales tax receipts, there was a notable downturn of nearly 20% decrease year over year.
	the business at hand having been completed, Chairman Bownds adjourned the eting at 9:16 a.m.
Re	spectfully submitted,
Va	nessa White, Deputy City Secretary
PA	SSED AND APPROVED the 1st of November 2021.
	Berry Simpson, Secretary

Income Statement

MIDLAND DEVELOPMENT CORPORATION INCOME STATEMENT FOR THE 1 MONTHS ENDED October 31, 2021

	Oct-21	YTD	Budgeted Amount
Revenue	\$1,052,730.63	\$1,052,730.63	\$10,976,644.00
40100 - State Sales Tax	\$971,343.63	\$971,343.63	\$10,000,000.00
40600 - Public ROW Use Fees	\$0.00	\$0.00	\$0.00
43000 - Interest	\$0.00	\$0.00	\$0.00
43010 - Interest - Nonpooled Invest	\$0.00	\$0.00	\$0.00
46190 - Miscellaneous Rentals	\$81,387.00	\$81,387.00	\$976,644.00
4235150 - Midland Dvlpmt Corp Revenue	\$1,052,730.63	\$1,052,730.63	\$10,976,644.00

Expense	\$163,321.77	\$163,321.77	\$21,110,973.00
51010 - Base Salary	\$19,140.85	\$19,140.85	\$350,493.00
51090 - Fica MDC Portion	\$1,464.27	\$1,464.27	\$28,442.00
51110 - Health Insurance	\$152.08	\$152.08	\$30,180.00
51135 - ACCE Profit Sharing	\$0.00	\$0.00	\$24,535.00
52010 - Office Supplies	\$345.93	\$345.93	\$6,000.00
52110 - Motor Vehicle Supplies	\$45.65	\$45.65	\$1,000.00
52115 - Minor Furniture & Fixtures	\$0.00	\$0.00	\$500.00
52155 - Minor Computer Hrdwre & Periph	\$0.00	\$0.00	\$5,000.00
52160 - Computer Software & Supplies	\$8,694.55	\$8,694.55	\$25,000.00
52620 - Postage	\$0.00	\$0.00	\$300.00
53010 - Communication	\$1,311.41	\$1,311.41	\$17,000.00
53030 - Light & Power	\$8.98	\$8.98	\$150.00
53110 - Insurance-External	\$0.00	\$0.00	\$110,000.00
53212 - Equipment Rental-External	\$345.34	\$345.34	\$5,000.00
53220 - Advertising	\$48,550.56	\$48,550.56	\$200,000.00
53370 - Grounds Maintenance	\$2,764.36	\$2,764.36	\$12,000.00
53405 - Software Maintenance	\$98.50	\$98.50	\$12,000.00
53440 - External Audit Fees	\$0.00	\$0.00	\$24,000.00
53450 - Consulting Fees	\$2,170.04	\$2,170.04	\$250,000.00
53510 - Travel & Entertainment	\$112.77	\$112.77	\$8,000.00
53520 - Dues & Subscriptions	\$553.72	\$553.72	\$20,000.00
53530 - Training,Registration Fees,Etc	\$360.00	\$360.00	\$8,000.00
53905 - Economic Development Incentive	\$2,112.00	\$2,112.00	\$4,527,925.00
53907 - Business Recruitment & Retentn	\$2,919.18	\$2,919.18	\$50,000.00
53909 - Prior Year Committed Incentives	\$0.00	\$0.00	\$9,798,329.00
53920 - Rent	\$5,540.00	\$5,540.00	\$75,000.00
54010 - Building Maintenance	\$3,770.44	\$3,770.44	\$80,000.00
55120 - Maint Instruments & Appara.	\$55.66	\$55.66	\$1,000.00
56188 - MOTRAN	\$0.00	\$0.00	\$142,500.00
56202 - General Fund Services	\$32,557.08	\$32,557.08	\$390,619.00
56410 - Payment of Principal	\$0.00	\$0.00	\$60,000.00
56420 - Interest Expense	\$0.00	\$0.00	\$12,000.00
56910 - Depreciation Expense	\$0.00	\$0.00	\$336,000.00
56995 - Project Non Capital - Promotions	\$30,248.40	\$30,248.40	\$1,000,000.00
57001 - Capital Buildings & Structures	\$0.00	\$0.00	\$0.00
57002 - Capital Improve Other Than Bldg	\$0.00	\$0.00	\$3,500,000.00
235235 - Midland Development Corp	\$163,321.77	\$163,321.77	\$21,110,973.00

October 2021 Net Income: \$889,408.86

Year-to-Date Net Income: \$889,408.86

Balance Sheet

MIDLAND DEVELOPMENT CORPORATION BALANCE SHEET FOR THE PERIOD ENDED

October 31, 2021

(Used for Internal Purposes Only)

ASSETS

Current Assets Cash and cash equivalents Sales tax receivable Prepaid expenses Accounts receivable		23,324,734 2,186,318 107,133	25,618,184
Non-Current Assets Capital Assets, net Forgivable Loans Made to Primary Government Made to Other Total Forgivable Loans	- 506,579	506,579	
Ç			22,458,243
Total Assets		\$	48,076,427
LIABILITIES AND NET POSITION			
<u>Liabilities</u>			
Accounts payable		124,996	
Retainage Payable		36,612	
Capital Leases payable		173,698	
Commitments payable			
Due within one year	7,165,768		
Due in more than one year	9,918,962		
Total Commitments Payable	1	7,084,730	
			17,420,037
Net Position			
Net investment in capital assets	2	1,951,664	
Restricted for Forgivable Loans		506,579	
Restricted for Capital Leases		173,698	
Promotions		1,665,527	
Unrestricted		6,358,922	
		_	30,656,390
T (11 1 1 1 1 1 1 1 1 1 1 1 1 1 1 1 1 1			

\$ 48,076,427

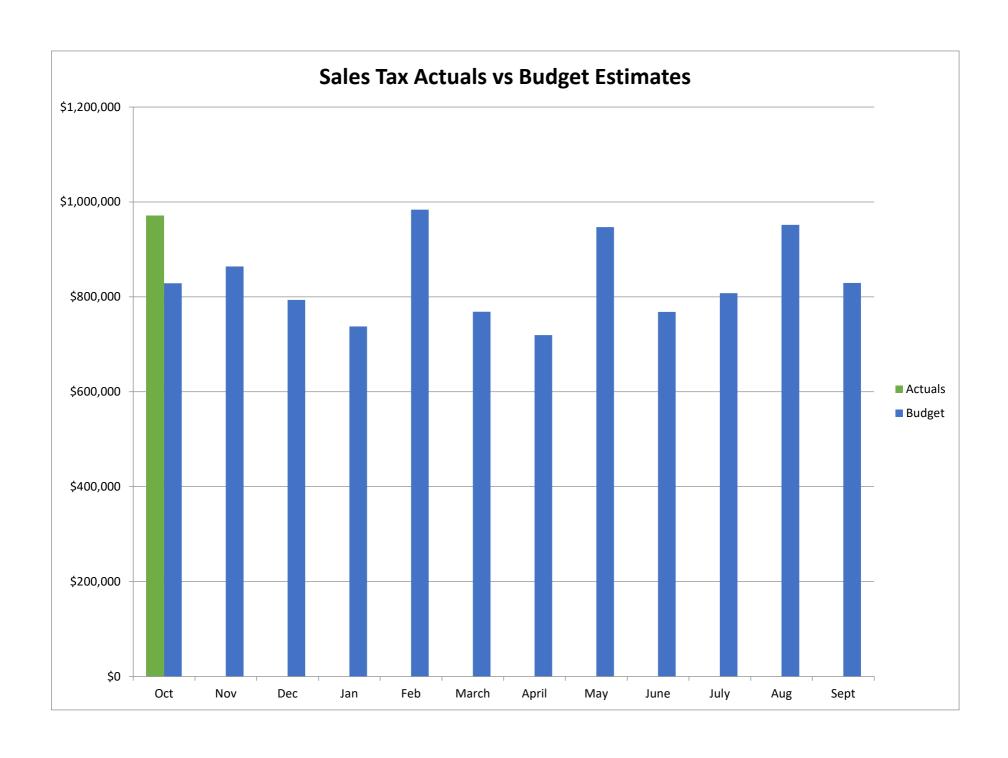
Total Liabilities and Net Position

Sales Tax



Sales Tax Variance

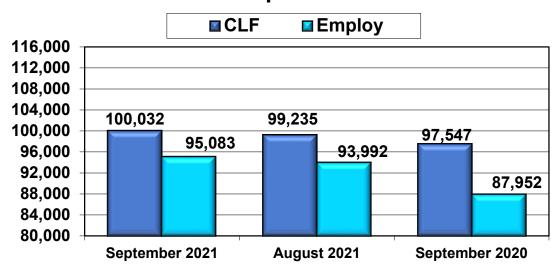
	2019-2020	2020-2021	% Change	2020-2021	2021-2022	% Change	YTD Change	
October	\$1,219,993.44	\$1,203,058.10	-1.39%	\$1,203,058.10	\$971,343.63	-19.26%		-19.26%
November	\$1,266,357.10	\$983,259.60	-22.36%	\$983,259.60				
December	\$1,263,226.93	\$843,087.27	-33.26%	\$843,087.27				
January	\$1,036,178.70	\$752,584.05	-27.37%	\$752,584.05				
February	\$1,279,615.49	\$1,224,314.99	-4.32%	\$1,224,314.99				
March	\$966,824.94	\$783,914.25	-18.92%	\$783,914.25				
April	\$1,006,559.17	\$687,198.37	-31.73%	\$687,198.37				
May	\$1,251,139.57	\$1,198,336.79	-4.22%	\$1,198,336.79				
June	\$897,050.21	\$927,060.71	3.35%	\$927,060.71				
July	\$876,285.08	\$909,387.44	3.78%	\$909,387.44				
August	\$1,074,175.26	\$1,176,070.55	9.49%	\$1,176,070.55				
September	\$834,182.16	\$978,956.15	17.36%	\$978,956.15				
Annual Total	\$12,971,588.05	\$11,667,228.27	-10.06%	\$11,667,228.27	\$971,343.63			

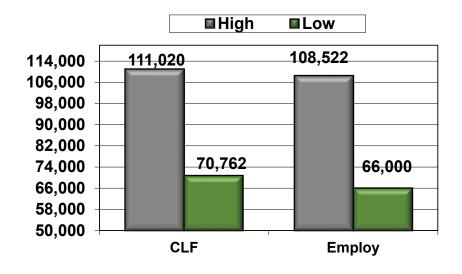


Activity Report



September 2021 Midland MSA Employment Information

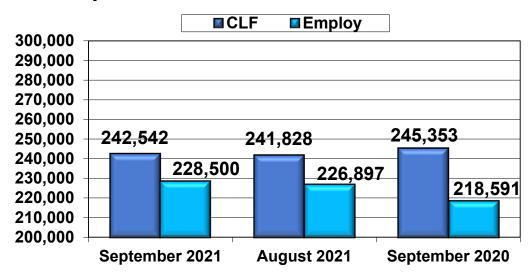


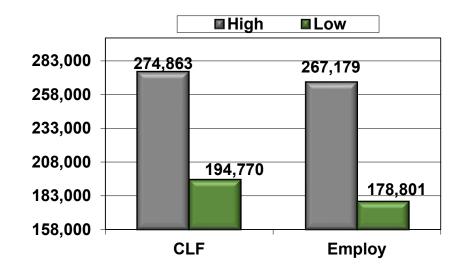


	September 2021	August 2021	September 2020	High	Low
Civilian Labor Force	100,032	99,235	97,547	111,020 (Feb 2020)	70,762 (Jan 2010)
Employment	95,083	93,992	87,952	108,522 (Dec 2019)	66,000 (Jan 2010)
Unemployment	4,949	5,243	9,595	11,912 (May 2020)	1,788 (May 2019)
Unemployment Rate	4.9%	5.3%	9.8%	12.3% (May 2020)	1.7% (Apr 2019)



September 2021 Permian Basin Workforce Development Area Employment Information

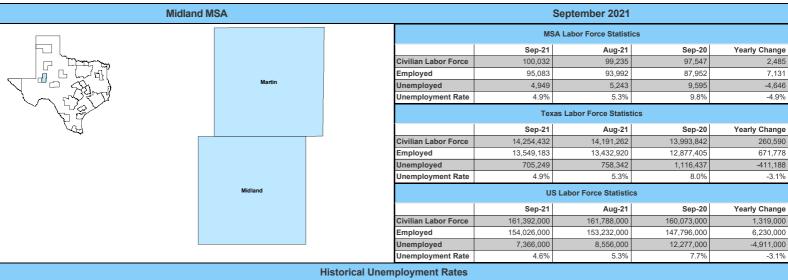


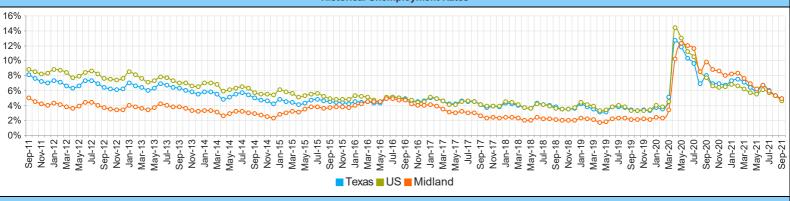


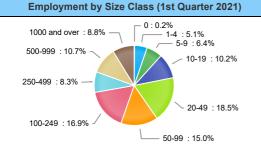
	September 2021	August 2021	September 2020	High	Low
Civilian Labor Force	242,542	241,828	245,353	274,863 (Feb 2020)	194,770 (Jan 2010)
Employment	228,500	226,897	218,591	267,179 (Feb 2020	178,801 (Jan 2010)
Unemployment	14,042	14,931	26,762	32,215 (May 2020)	5,115 (Apr 2019)
Unemployment Rate	5.8%	6.2%	10.9%	13.2% (May 2020)	1.9% (Apr 2019)







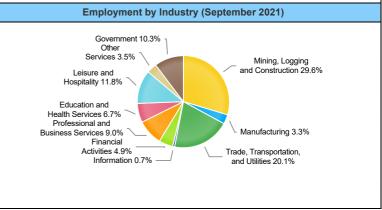




Unclassified \$1.73 Government \$144.86 Leisure 30,22 Health Services \$82.42 Professional and Business Services \$206.59 Financial Activities \$94.50 Information \$8.46 Trade, Transportation and Utilities \$294.50 Manufacturing \$64.30 Construction \$91.11

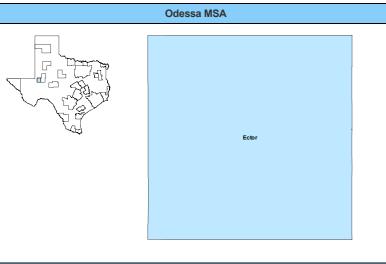
| Comparison | Com

Employment by Industry (September 2021)						
Industry	Current Month Employment	% Monthly Change	% Yearly Change			
Total Nonfarm	98,600	1.2%	7.8%			
Mining, Logging and Construction	29,200	2.1%	11.9%			
Manufacturing	3,300	0.0%	6.5%			
Trade, Transportation, and Utilities	19,800	0.5%	5.9%			
Information	700	0.0%	0.0%			
Financial Activities	4,800	0.0%	9.1%			
Professional and Business Services	8,900	0.0%	0.0%			
Education and Health Services	6,600	0.0%	-2.9%			
Leisure and Hospitality	11,600	2.7%	22.1%			
Other Services	3,500	-2.8%	2.9%			
Government	10,200	3.0%	3.0%			
			D			







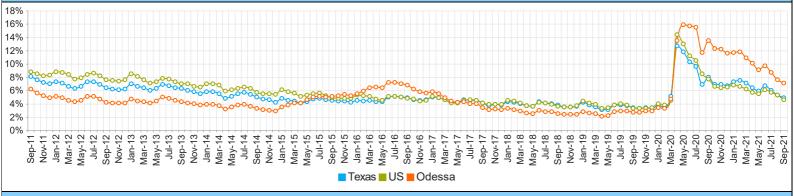


September 2021						
	MSA Labor Force Statistics					
	Sep-21	Aug-21	Sep-20	Yearly Change		
Civilian Labor Force	78,753	78,585	81,172	-2,419		
Employed	73,195	72,606	70,176	3,019		
Unemployed	5,558	5,979	10,996	-5,438		
Unemployment Rate	7.1%	7.6%	13.5%	-6.4%		
	Tax	on Labor Force Station	ioo			

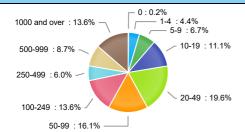
Texas Labor Force Statistics								
Sep-21 Aug-21 Sep-20 Yearly Change								
Civilian Labor Force	14,254,432	14,191,262	13,993,842	260,590				
Employed	13,549,183	13,432,920	12,877,405	671,778				
Unemployed	Jnemployed 705,249 758,342 1,116,437 -411,188							
Unemployment Rate	nemployment Rate 4.9% 5.3% 8.0% -3.1%							

US Labor Force Statistics							
Sep-21 Aug-21 Sep-20 Yearly Change							
Civilian Labor Force	161,392,000	161,788,000	160,073,000	1,319,000			
Employed	154,026,000	153,232,000	147,796,000	6,230,000			
Unemployed	Unemployed 7,366,000 8,556,000 12,277,000 -4,911,00						
Unemployment Rate	4.6%	5.3%	7.7%	-3.1%			

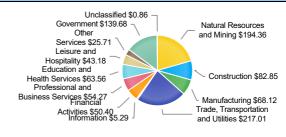
Historical Unemployment Rates



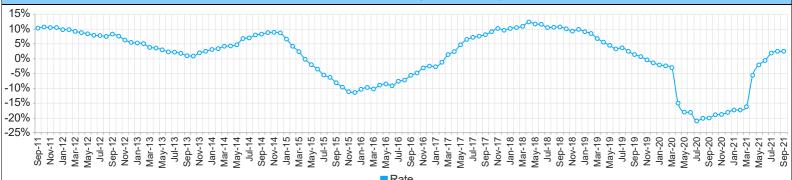
Employment by Size Class (1st Quarter 2021)



Wages by Industry (in millions) (1st Quarter 2021)



Annual Growth Rate Total Non-agricultural employment



Employment by Industry (September 2021)

Employment by industry (September 2021)			
Industry	Current Month Employment	% Monthly Change	% Yearly Change
Total Nonfarm	69,000	0.6%	2.4%
Mining, Logging and Construction	13,100	0.8%	0.8%
Manufacturing	3,700	0.0%	0.0%
Trade, Transportation, and Utilities	16,500	1.2%	2.5%
Information	600	0.0%	0.0%
Financial Activities	3,000	-3.2%	0.0%
Professional and Business Services	3,900	0.0%	2.6%
Education and Health Services	5,200	2.0%	4.0%
Leisure and Hospitality	9,200	0.0%	15.0%
Other Services	3,200	-3.0%	3.2%
Government	10,600	1.9%	-4.5%

Employment by Industry (September 2021)





6,238

7.407

2.9%

3.5%

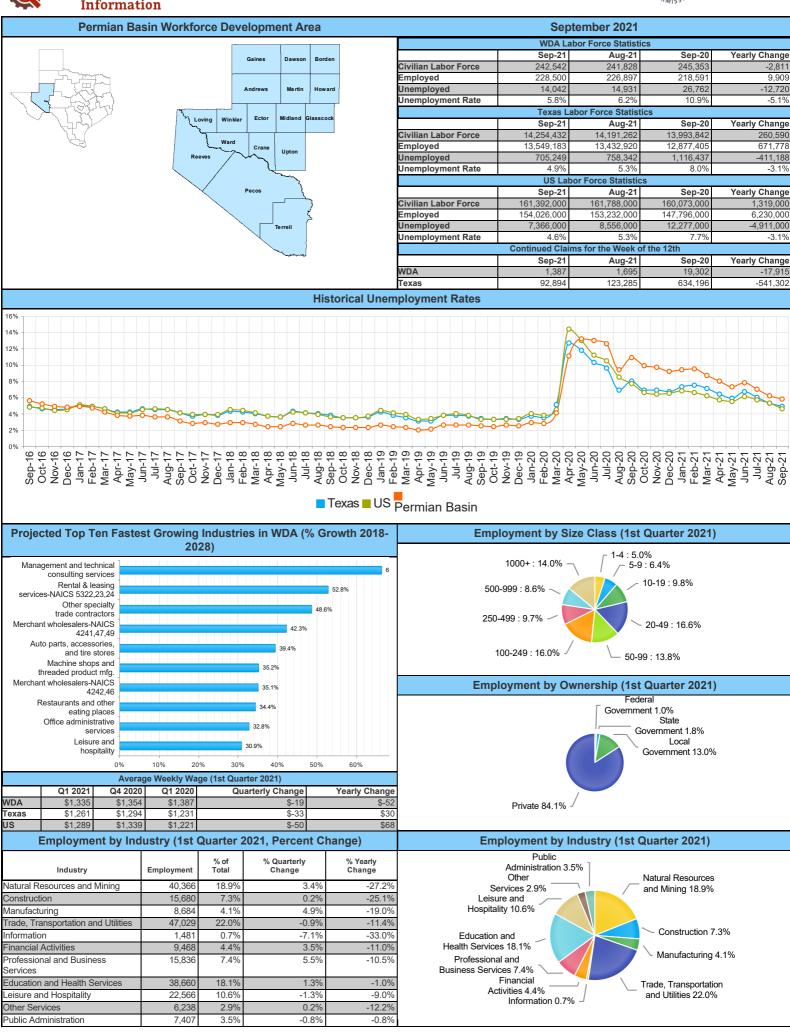
0.2%

-0.8%

-12.2%

-0.89





Information 0.7%